

# **LinACE™ vs. magnetostrictive encoders**

with SSI output

LinACE™ and magnetostrictive sensors can be used in similar applications. However, there are some important differences between them.

Magnetostrictive sensors use the principle of magnetostriction to determine position. They consist of a ferromagnetic waveguide, a position magnet, a damping zone and a strain pulse transducer with measurement electronics. A current pulse is applied to the waveguide, which generates a radial magnetic field that interacts with the magnetic field generated by the moving position magnet.

The interaction causes a torsional strain pulse that propagates along the waveguide in both directions. At one end of the guide, the pulse is attenuated, while at the other end it is converted into an electrical signal by the strain pulse converter.

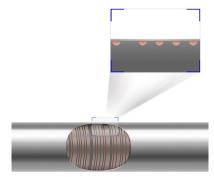
Based on the time that elapses between the triggering of the current pulse and the reception of the electrical signal, the exact position of the moving position magnet can be calculated.

The LinACE sensor is an encoder or readhead that is paired with a code carrier or scale that encodes the position. The coded shaft serves as the scale.

The LinACE readhead reads the coded shaft and converts the coded position into a digital signal. It is a true absolute encoder. It is available in asynchronous serial, PWM, SSI and BiSS output versions and offers a range of selectable resolutions from 10  $\mu$ m to 0.5  $\mu$ m at speeds up to 5 m/s.

# Why choose LinACE encoders instead of magnetostrictive sensors

- High accuracy
- Compact design
- Resistance to vibrations
- Low temperature drift
- Wide temperature range



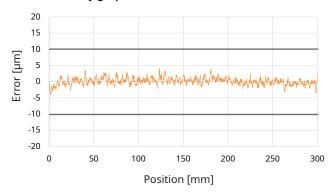
For more information on LinACE, visit the **LinACE website**.

# High accuracy

LinACE encoders are available with a resolution of 10  $\mu$ m to 0.5  $\mu$ m and an accuracy of ±100  $\mu$ m to ±5  $\mu$ m. An accuracy of ±5  $\mu$ m is available up to a measuring length of 100 mm. And an accuracy of ±10  $\mu$ m is available up to a measuring length of 450 mm.

The typical accuracy for a measuring length of 100 mm and an accuracy of  $\pm 5~\mu m$  is shown in the following graph.

#### LinACE accuracy graph



However, we have to take into account the temperature drift due to the thermal expansion of the coded shaft and the aluminium housing.

Magnetostrictive encoders can also have a resolution of 0.5  $\mu$ m. However, for magnetostrictive encoders, linearity and not accuracy is specified. For lengths up to 500 mm, the typical linearity is  $\pm 40~\mu$ m or  $\pm 50~\mu$ m.

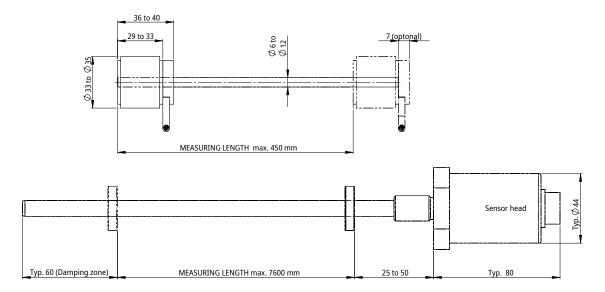
It is worth noting that the temperature drift for magnetostrictive sensors is also higher than for LinACE, as described in one of the following sections.

## Compact design

LinACE has a readhead length of 29 mm to max. 40 mm and a diameter of max. 35 mm. There is no damping zone at the ends. The entire length of a coded solid steel shaft can be used for measuring the position.

#### LinACE encoder v. magnetostrictive transducer design

Magnetostrictive transducers have a typical sensor head length of about 80 mm, a distance from the sensor head to the zero position of 25 to 50 mm and a damping zone of 60 mm at the end of the rod. The total length of the transducer is therefore measuring length + 150 to 200 mm. While the cross-section of the sensor head can be almost 50 mm.





#### Resistance to shock and vibration

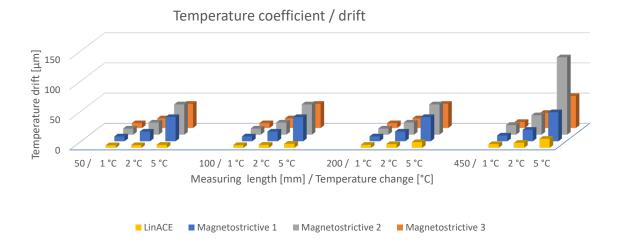
even if the shaft rotates during forward and makes them sensitive to vibrations. backward movement.

The LinACE encoder is resistant to shock and Magnetostrictive encoders are based on a torsional vibration. The position of the encoder is maintained strain pulse moving along the waveguide. This

## Temperature stability

With temperature fluctuations we can expect some The LinACE position measurement changes with 35 ppm/K for longer measurement lengths.

positional drift. Magnetostrictive transducers temperature only due to the thermal expansion of typically give a temperature drift of about 10µm/K the encoded carbon steel shaft and the aluminium for smaller measurement ranges and 15 ppm/K to housing of the readhead. This is normally within the range of the thermal expansion of the device frame.



#### Other advantages of LinACE

#### a) Wider temperature range

The temperature range of LinACE extends from -30°C to +105°C, whereas most magnetostrictive sensors stop at 85°C. This makes LinACE suitable for a wide range of applications.

#### b) Low hysteresis

LinACE has a hysteresis of less than one resolution unit, while the typical hysteresis for magnetostrictive sensors is about 10 µm.

#### c) Lower power consumption

Both LinACE and the magnetostrictive sensors have a current consumption of about 100 mA. However, LinACE has a supply voltage of 5 V, while the magnetostrictive sensors require 24 V. This results in about 4-5 times lower power consumption of the LinACE compared to magnetostrictive sensors.

# Specifications comparison

	LinACE	Magnetostrictive
Measuring length	From 20 mm to 450 mm	From 50 mm to >4,000 mm
Encoder length	Measuring length + 29 mm to 40 mm	Measuring length + 150 mm to 200 mm
Resolution	To 0.5 μm (>15 bit on 20 mm range)	To 0.5 μm
Accuracy	To ±5 μm	±50 μm
Hysteresis	Less than a unit of resolution	<10 µm
Sampling frequency	4 kHz	1 kHz
Output	Asynchronous serial, PWM, SSI, BiSS	Analogue, SSI, ProfiNet, CANopen
Supply voltage	5 V	24 V
Power consumption	Typ. 0.5 W* Max. 0.6 W*	2.1 W to 3.6 W
IP protection	IP40	IP68
Temperature	From –30 °C to +105 °C	From -40 °C to +85 °C
Resistance to vibration	40 g (resistance to shock 100 g)	10 g to 20 g

<sup>\*</sup> Without output load.



#### Head office

RLS Merilna tehnika d. o. o.

Poslovna cona Žeje pri Komendi Pod vrbami 2 SI-1218 Komenda Slovenia T +386 1 5272100 E mail@rls.si

www.rls.si

## Global support

Visit our website to contact your nearest sales representative.

This product is not designed or intended for use outside the environmental limitations and operating parameters expressly stated on the product's datasheet. Products are not designed or intended for use in medical, military, aerospace, automotive or oil & gas applications or any safety-critical applications where a failure of the product could cause severe environmental or property damage, personal injury or death. Any use in such applications must be specifically agreed to by seller in writing, and is subject to such additional terms as the seller may impose in its sole discretion. Use of products in such applications is at buyer's own risk, and buyer will indemnify and hold harmless seller and its affiliates against any liability, loss, damage or expense arising from such use. Information contained in this datasheet was derived from product testing under controlled laboratory conditions and data reported thereon is subject to the stated tolerances and variations, or if none are stated, then to tolerances and variations consistent with usual trade practices and testing methods. The product's performance outside of laboratory conditions, including when one or more operating parameters is at its maximum range, may not conform to the product's datasheet. Further, information in the product's datasheet does not reflect the performance of the product in any application, end-use or operating environment buyer or its customer may put the product to. Seller and its affiliates make no recommendation, warranty or representation as to the suitability of the product for buyer's application, use, end-product, process or combination with any other product or as to any results buyer or its customer might obtain in their use of the product. Buyer should use its own knowledge, judgment, expertise and testing in selecting the product for buyer's application, end-use and/or operating environment, and should not rely on any oral or written statement, representation, or samples made by seller or its affiliates for any purpose. EXCEPT FOR THE WARRANTIES EXPRESSLY SET FORTH IN THE SELLER'S TERMS AND CONDITIONS OF SALE, SELLER MAKES NO WARRANTY EXPRESS OR IMPLIED WITH RESPECT TO THE PRODUCT, INCLUDING ANY WARRANTY OF MERCHANTABILITY OR FITNESS FOR ANY PARTICULAR PURPOSE, WHICH ARE DISCLAIMED AND EXCLUDED. All sales are subject to seller's exclusive terms and conditions of sale which, where the seller is (a) RLS Merilna tehnika d. o. o., are available at https://www.rls.si/eng/salesterms, (b) Renishaw, Inc., are available at https:// www.renishaw.com/legal/en/--42186, or (c) another person, are available on request, and in each case, are incorporated herein by reference, and are the exclusive terms of sale. No other terms and conditions apply. Buyer is not authorized to make any statements or representations that expand upon or extend the environmental limitations and operating parameters of the products, or which imply permitted usage outside of that expressly stated on the datasheet or agreed to in writing by seller.

RLS Merilna tehnika d.o.o. has made considerable effort to ensure the content of this document is correct at the date of publication but makes no warranties or representations regarding the content. RLS Merilna tehnika d. o. o. excludes liability, howsoever arising, for any inaccuracies in this document. © 2023 RLS d. o. o.