

Accuracy of incremental

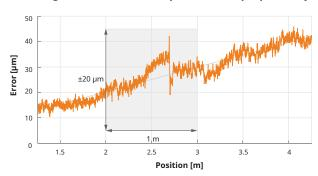
linear encoder systems

The accuracy class is a sum of Sub-Divisional Error (SDE) and magnetisation error. The extreme values of the measurement curves over any one-meter section of the measuring length are within the accuracy class, as shown on the right. If measuring length is shorter than one meter, the accuracy class corresponds to this length. Magnetic scales are produced in four accuracy classes:

- Class D: ±10 μm/m
- Class A: ±20 μm/m
- Class B: ±40 μm/m
- Class C: ±100 μm/m

For accuracy class D ($\pm 10~\mu m/m$) a special packaging is provided to ensure the performance of the scale (see more information in MSD01 at **RLS Media center**).

All figures below are for representation purpose only.



Example for accuracy class A.

Encoder-specific errors

The accuracy of the linear encoder measurement is influenced by the encoder-specific errors and the installation-dependent error. To evaluate the overall accuracy, each of the significant errors must be taken into account.

Magnetisation error

The magnetisation error is caused by imperfections in the elasto-ferrite material and possible deviations resulting from the magnetisation process.

The following factors influence the result:

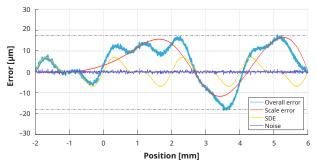
- · Magnetic inhomogeneity of the elasto-ferrite layer,
- · Oscillations in the elasto-ferrite thickness,
- Measurement uncertainty of the magnetisation system during manufacturing process



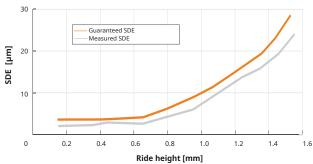
The sub-divisional or interpolation error is a periodic accuracy error. It is influenced by the following factors:

- · Inhomogeneity and cycle definition of magnetic poles,
- · Sensing distance (ride height) of the installed readhead,
- Quality of signal processing,
- Properties of the sensor.

The SDE leads to speed undulations in applications where the encoder is used as a feedback, e.g. in speed control loops.



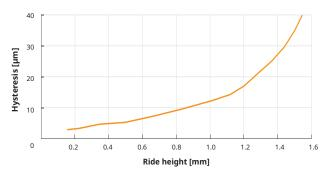
Typical error plot representation.



Representation of an SDE as a function of the ride height.

Hysteresis

Hysteresis is a difference in the measurement results when approaching the same point from different directions. The ferromagnetic materials maintain the magnetised state in response to external fields and try to change their direction. Hysteresis in the encoder systems depends on the magnetic field strength. A stronger magnetic field leads to a smaller hysteresis and vice versa. Therefore hysteresis is strongly influenced by the sensing distance at which the readhead is installed.



Representation of a Hysteresis as a function of ride height (for 2 mm pole length only).

Installation and temperature-dependent errors

In addition to the given encoder-specific error, the installation of the encoder system has a considerable influence on the total accuracy of the encoder system. Of particular importance are the installation eccentricity and the effect of deformations caused by scale installation.

Temperature-dependent error

Temperature-dependent error is an effect of a thermal expansion coefficient α that can be used to calculate the thermal expansion coefficient (CTE) ΔL

$$\Delta L = L \cdot \alpha \cdot \Delta T$$

where L is an effective length of the magnetic scale in [m] and ΔT is a relative temperature difference in [K]. RLS offers steel with CTE $\Delta L = 17 \times 106$ [m/mK].

Influence of stress during installation

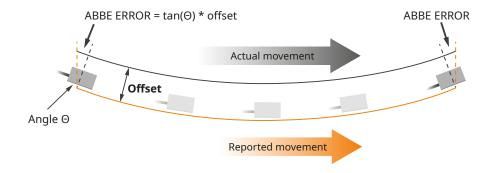
The accuracy of the system is influenced by the repeated cycling of the load. The tensile load of 1 kg causes the magnetic scale to expand for 17 μ m. The linear expansion ΔL can be calculated as

$$\Delta L = \frac{F}{A \cdot E} L$$

where F is tensile force in [N], A cross-sectional area in [m2], E Young's modulus of elasticity in [Pa] and L scale length in [m].

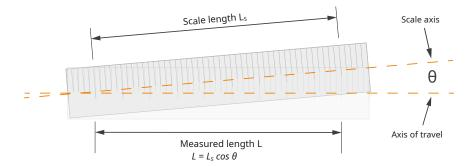
Abbe or sine error

Abbe or sine error occurs when the axis of measurement is offset from the axis to be measured. If the axis of linear movement is curved, the difference between the actual movement and the reported movement contains an error proportional to the offset and the tangent of the angle θ .



Cosine error

The cosine error results from an angular offset between the axis of motion and the position-giving element (encoder). The cosine error is as small as the angle θ .





Head office

RLS Merilna tehnika d.o.o.

Poslovna cona Žeje pri Komendi Pod vrbami 2 SI-1218 Komenda Slovenia T +386 1 5272100 F +386 1 5272129 E mail@rls.si

www.rls.si

Global support

Visit our website to contact your nearest sales representative.

Document issues

Issue	Date	Page	Description
1	4. 3. 2022	General	New document (taken from MSD01)

This product is not designed or intended for use outside the environmental limitations and operating parameters expressly stated on the product's datasheet. Products are not designed or intended for use in medical, military, aerospace, automotive or oil & gas applications or any safety-critical applications where a failure of the product could cause severe environmental or property damage, personal injury or death. Any use in such applications must be specifically agreed to by seller in writing, and is subject to such additional terms as the seller may impose in its sole discretion. Use of products in such applications is at buyer's own risk, and buyer will indemnify and hold harmless seller and its affiliates against any liability, loss, damage or expense arising from such use. Information contained in this datasheet was derived from product testing under controlled laboratory conditions and data reported thereon is subject to the stated tolerances and variations, or if none are stated, then to tolerances and variations consistent with usual trade practices and testing methods. The product's performance outside of laboratory conditions, including when one or more operating parameters is at its maximum range, may not conform to the product's datasheet. Further, information in the product's datasheet does not reflect the performance of the product in any application, end-use or operating environment buyer or its customer may put the product to. Seller and its affiliates make no recommendation, warranty or representation as to the suitability of the product for buyer's application, use, end-product, process or combination with any other product or as to any results buyer or its customer might obtain in their use of the product. Buyer should use its own knowledge, judgment, expertise and testing in selecting the product for buyer's application, end-use and/or operating environment, and should not rely on any oral or written statement, representation, or samples made by seller or its affiliates for any purpose. EXCEPT FOR THE WARRANTIES EXPRESSLY SET FORTH IN THE SELLER'S TERMS AND CONDITIONS OF SALE, SELLER MAKES NO WARRANTY EXPRESS OR IMPLIED WITH RESPECT TO THE PRODUCT, INCLUDING ANY WARRANTY OF MERCHANTABILITY OR FITNESS FOR ANY PARTICULAR PURPOSE, WHICH ARE DISCLAIMED AND EXCLUDED. All sales are subject to seller's exclusive terms and conditions of sale which, where the seller is (a) RLS Merilna tehnika d.o.o., are available at https://www.rls.si/eng/salesterms, (b) Renishaw, Inc., are available at https://www.rls.si/eng/salesterms, (c) Renishaw, www.renishaw.com/legal/en/--42186, or (c) another person, are available on request, and in each case, are incorporated herein by reference, and are the exclusive terms of sale. No other terms and conditions apply. Buyer is not authorized to make any statements or representations that expand upon or extend the environmental limitations and $operating\ parameters\ of\ the\ products,\ or\ which\ imply\ permitted\ usage\ outside\ of\ that\ expressly\ stated\ on\ the\ data sheet\ or\ agreed\ to\ in\ writing\ by\ seller.$

RLS Merilna tehnika d.o.o. has made considerable effort to ensure the content of this document is correct at the date of publication but makes no warranties or representations regarding the content. RLS Merilna tehnika d.o.o. excludes liability, howsoever arising, for any inaccuracies in this document.