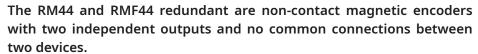


OnAxis™ Redundant

Incremental Encoders



Redundancy is implemented only on the sensor and driver side. The encoders are suitable for demanding applications that require a higher level of safety.











Features and benefits

- ► Redundancy for safety apllications
- ▶ Dual outputs inside one encoder
- ► 5 V power supply versions
- ▶ High speed

- Resolution up to 4,096 cpr
- ► Accuracy to ±0.5°
- Excellent degree of protection up to IP68












General information

The encoder consists of a diametrically polarised magnet and a separate sensor body (RM) or a sensor on a flange (RMF). The redundancy is realized in the sensor and driver side only. The encoder uses only one magnet (Ø7 x 4 mm).

Designed for direct integration into high-volume OEM applications, the RM/RMF44 encoders can be used in a wide range of applications, including motor control and industrial automation.



Product range

RM44 encoder



RMF encoder module



Actuators and magnets





Storage and handling

Operating and storage temperature



RM44:

-30 °C to +80 (IP68) -40 °C to +125 °C (IP64) RMF44:

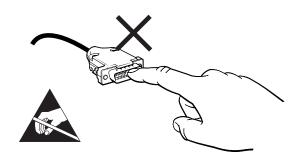
-40 °C to +105 °C (limited by connector) -40 °C to +125 °C (soldering pads)

Humidity

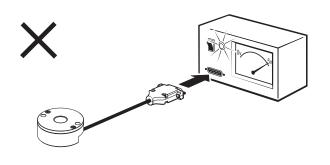


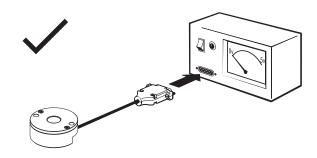
RM44: up to IP68

RMF44: up to 70% non-condensating



The RM44/RMF44 encoders must be powered from a DC SELV supply that meets the basic requirements of EN (IEC) 60950 or similar specification.





Packaging

RM44

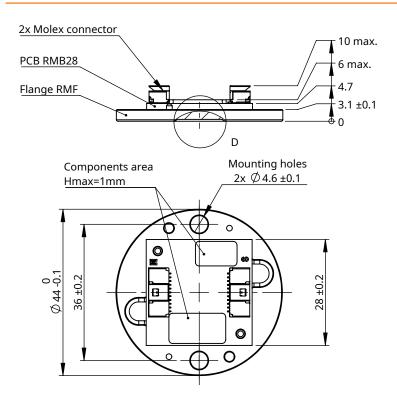
Packed individually in antistatic bags.

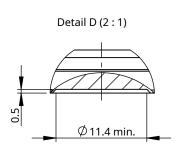
RMF44:

Less than 20 products are packed individually in an antistatic box. If more than 20 systems are ordered, the parts are packed in antistatic plastic trays. Magnets and readheads are packed separately.

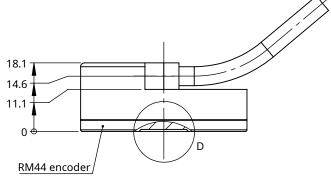
Dimensions and installation drawings Dimensions and tolerances are in mm.

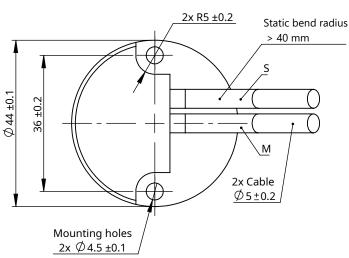
RMF44 dimensions

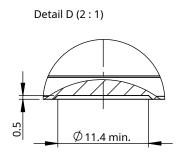




RM44 dimensions

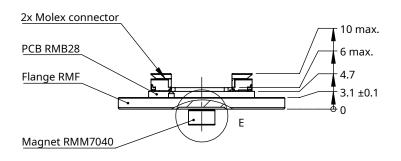


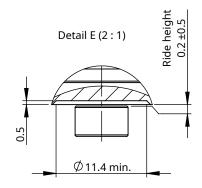




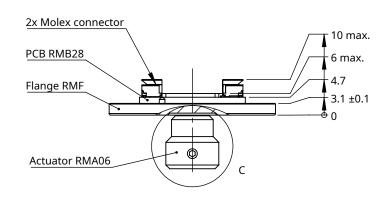


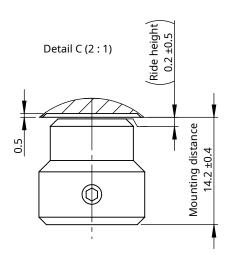
RMF44 with RMM7040 magnet



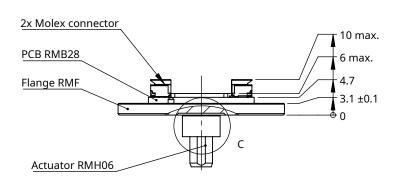


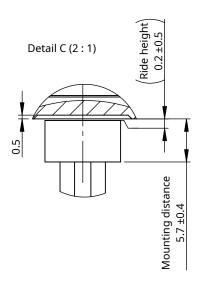
RMF44 with RMA06 actuator



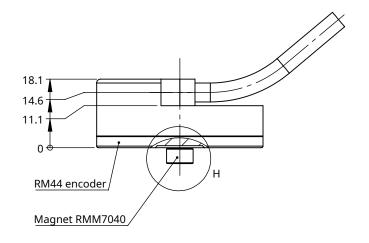


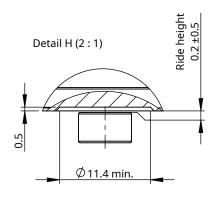
RMF44 with RMH06 actuator



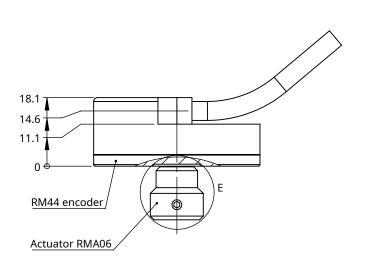


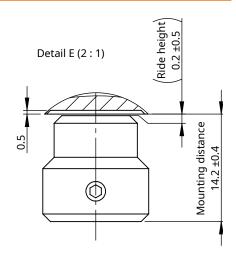
RM44 with RMM7040 magnet



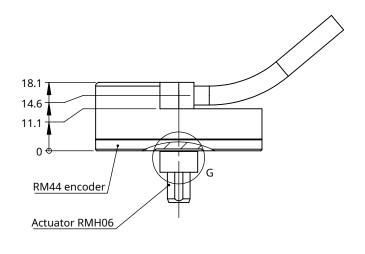


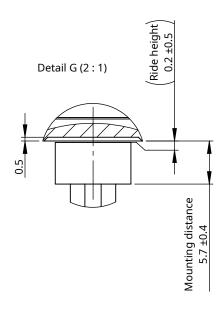
RM44 with RMA06 actuator





RM44 with RMH06 actuator







Installation tolerances

Installation tolerances for RM44/RMF44

Mounting distance	See installation drawings of encoder assemblies on pages 5-6.	1
Radial displacement (concentricity)	±0.3 mm	——
Perpendicularity	±0.3°	1

- Encoder - Magnet

Technical specifications

System data

Accuracy	±0.5°
Hysteresis	Typ. 0.18°
Temperature drift error	0.005°/°C

Mechanical data

Housing material	ZAMAK	ZAMAK	
Mass	RM44	< 130 g (with 2×1 m cables)	
	RMF44	< 30 g	
Wire thickness	AWG26 (RN	AWG26 (RM44)	
Maximum speed	30,000 rpm	30,000 rpm	
Maximum cable length	10 m		

Environmental data

Operating and storage temperature	RM44	-30 °C to +80 °C (IP68) -40 °C to +125 °C (IP64)
	RMF44	-40 °C to +105 °C (limited by connector)
		–40 °C to +125 °C (soldering pads)
Environmental sealing	RM44 RMF44	Up to IP68
Shock	100 G (6 ms, standard EN 60068-2-27:2009)	
Vibration	40 G (55 Hz–2000 Hz, standard EN 60068-2-6:2008)	

Electrical connections

9-way D-type connector (male type)

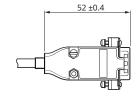


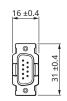
Output type

IA, IC

Pin Nr.	Function	Wire colour
1	Shield - see	connection diagram
2	Z+	White
3	B+	Green
4	A+	Grey
5	V_{dd}	Red
6	Z-	Brown
7	B-	Yellow
8	A-	Pink
9	GND	Blue

9-way connector pin-out







Output types

Incremental, RS422 line driver

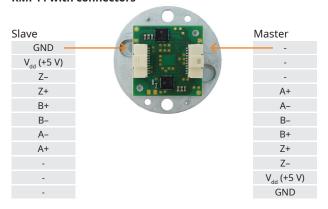
RM44/RMF44 IC

Specifications

Power supply	$V_{dd} = 5 V \pm 5 \%$	
Current consumption	Encoder I: Typ. 30 mA Encoder II: Typ. 30 mA	
Output signals	Encoder I: A+, B+, Z+, A-, B- Z- (RS422) Encoder II: A+, B+, Z+, A-, B- Z- (RS422)	
Resolution	32, 64, 128, 256, 512, 1024, 2048, 4096 cpr	
Short circuits protection	Yes	
Reverse polarity protection	Yes	

Connections

RMF44 with connectors



RMF44 with soldering pads

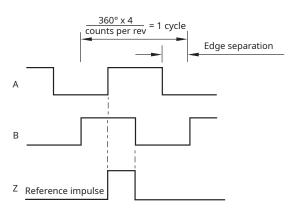


RM44 IC

Wire colour	Master	Slave
White	Z+	Z+
Green	B+	B+
Grey	A+	A+
Red	V_{dd}	V_{dd}
Brown	Z-	Z-
Yellow	В-	B-
Pink	A-	Α-
Blue	GND	GND

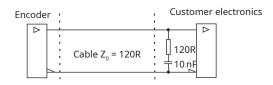
Timing diagram

Complementary signals not shown




B leads A for clockwise rotation of magnetic actuator.

Recommended signal termination




Part numbering



R2 - Redundant





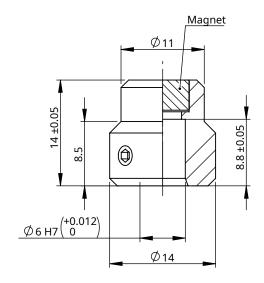
R2 - Redundant

Magnetic actuator and magnet ordering information

Actuator for integration onto shaft



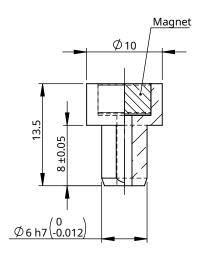
Part number: RMA06B1A00 Shaft = Ø6 mm × h7 Fixing: Grub screw provided



Actuator for integration into shaft



Part number: RMH06B1A00



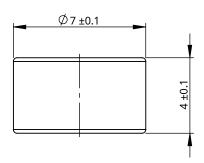
Magnet for direct recessing in non-ferrous shafts



Part numbers:

RMM7040A1A00 (individually packed) – sample quantities only RMM7040A1B00 (packed in tubes)

Fixing: Adhesive (recommended – LOCTITE 648 or 2701)





Accessories



Cable assembly

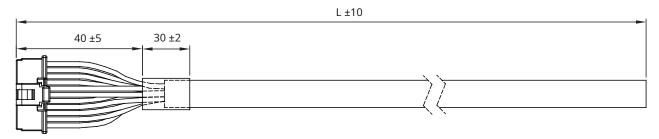


Cable assembly 12 core, 0.3 m, 0.5 m or 1 m **ACC001, ACC002. ACC003**

Compatible with RMF44.

Dimensions

Dimensions and tolerances in mm.



Cable	
Length	ACC001: 30 cm ACC002: 50 cm
	ACC002: 30 cm
Cable specifications	LI12YC12Y
Connector	Molex 501330-1100, 11 pins
Wire diameter	AWG26 (0.14 mm2)
Sheath color	Grey (RAL7032)
Rated voltage	250 V
Operating temperature range	From -30 °C to +125 °C
Environmental conformation	RoHS conform 73/23/EWG-Guideline CE conform Halogen free

Pin	Wire color	
1	Blue	
2	Red	
3	Brown	
4	White	
5	Green	
6	Yellow	
7	Grey	
8	Pink	
9	Black	
10	Violet	
11	Grey/Pink	



Head office

RLS Merilna tehnika d. o. o.

Poslovna cona Žeje pri Komendi Pod vrbami 2 SI-1218 Komenda Slovenia T +386 1 5272100 E mail@rls.si

www.rls.si

Global support

Visit our website to contact your nearest sales representative.

Document issues

Issue	Date	Page	Description
1	28. 9. 2023	-	New document
2	10. 4. 2025	8	Electrical connections added, mass amended

This product is not designed or intended for use outside the environmental limitations and operating parameters expressly stated on the product's datasheet. Products are not designed or intended for use in medical, military, aerospace, automotive or oil & gas applications or any safety-critical applications where a failure of the product could cause severe environmental or property damage, personal injury or death. Any use in such applications must be specifically agreed to by seller in writing, and is subject to such additional terms as the seller may impose in its sole discretion. Use of products in such applications is at buyer's own risk, and buyer will indemnify and hold harmless seller and its affiliates against any liability, loss, damage or expense arising from such use. Information contained in this datasheet was derived from product testing under controlled laboratory conditions and data reported thereon is subject to the stated tolerances and variations, or if none are stated, then to tolerances and variations consistent with usual trade practices and testing methods. The product's performance outside of laboratory conditions, including when one or more operating parameters is at $its \, maximum \, range, \, may \, not \, conform \, to \, the \, product's \, datasheet. \, \, Further, \, information \, in \, the \, product's \, datasheet \, does \, not \, reflect \, the \, performance \, of \, the \, product \, in \, any \, apsilon \, and \, apsilon \, apsilon \, apsilon \, and \, apsilon \,$ plication, end-use or operating environment buyer or its customer may put the product to. Seller and its affiliates make no recommendation, warranty or representation as to the suitability of the product for buyer's application, use, end-product, process or combination with any other product or as to any results buyer or its customer might obtain the suitability of the product or as to any results buyer or its customer might obtain the suitability of the product or as to any results buyer or its customer might obtain the suitability of the product or as to any results buyer or its customer might obtain the suitability of the product or as to any results buyer or its customer might obtain the suitability of the product or as to any results buyer or its customer might obtain the suitability of the product or as to any results buyer or its customer might obtain the suitability of the product or as to any results buyer or its customer might obtain the suitability of the product or as to any results buyer or its customer might obtain the suitability of the product of the product of the product of the suitability of the product of the produin their use of the product. Buyer should use its own knowledge, judgment, expertise and testing in selecting the product for buyer's application, end-use and/or operating environment, and should not rely on any oral or written statement, representation, or samples made by seller or its affiliates for any purpose. EXCEPT FOR THE WARRANTIES EXPRESSLY SET FORTH IN THE SELLER'S TERMS AND CONDITIONS OF SALE, SELLER MAKES NO WARRANTY EXPRESS OR IMPLIED WITH RESPECT TO THE PRODUCT, INCLUDING ANY WARRANTY OF MERCHANTABILITY OR FITNESS FOR ANY PARTICULAR PURPOSE, WHICH ARE DISCLAIMED AND EXCLUDED. All sales are subject to seller's exclusive terms and conditions of sale which, where the seller is (a) RLS Merilna tehnika d. o. o., are available at https://www.rls.si/eng/salesterms, (b) Renishaw, Inc., are available at https:// www.renishaw.com/legal/en/--42186, or (c) another person, are available on request, and in each case, are incorporated herein by reference, and are the exclusive terms of sale. No other terms and conditions apply. Buyer is not authorized to make any statements or representations that expand upon or extend the environmental limitations and operating parameters of the products, or which imply permitted usage outside of that expressly stated on the datasheet or agreed to in writing by seller.

RLS Merilna tehnika d. o. o. has made considerable effort to ensure the content of this document is correct at the date of publication but makes no warranties or representations regarding the content. RLS Merilna tehnika d. o. o. excludes liability, howsoever arising, for any inaccuracies in this document.