


AM256Q – angular magnetic sensor IC



The AM256Q uses the same technology as the well known AM256 integrated circuit but is offered in the compact QFN28 package (6 × 6 mm).

It offers incremental and serial (SSI) digital outputs at 8 bit resolution as well as sinusoidal analogue outputs.

For detailed sensor information, please refer to the AM256 datasheet that can be found on www.rls.si. The AM256Q has the same features, specifications and performance with respect to the AM256 except that parallel digital outputs are not provided.

With its compact size the AM256Q rotary magnetic sensor chip is especially suitable for different applications, including motor motion control, flow measurement, robotics, camera positioning, front panel switches, workshop equipment, mobility aids etc.

Output options:

- Incremental
- Serial SSI
- Analogue sinusoidal

- Contactless angular position encoding over 360°
- Ideal for harsh environments due to magnetic sensing
- Complete system-on-chip solution
- 8 bit absolute encoder
- · Factory optimized linearity
- High rotational speed up to 60,000 rpm
- 5 V power supply
- Low power consumption 13 mA typical
- Extended operating temperature range (-40 °C to +125 °C)
- SMD package QFN28
- Moisture sensitivity level 3
- RoHS compliant (lead free)

Pin description

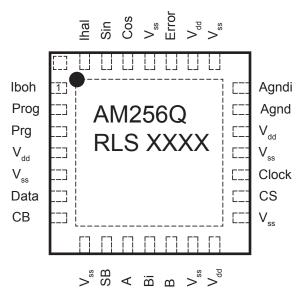


Fig. 1: Pin description

Magnet position

The magnet can be placed below or above the device. The typical distance between the magnet and the sensors must be 1.8 mm for the recommended magnet.

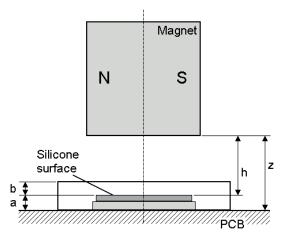


Fig. 2: Cross section of AM256 with dimensions

Parameter	Symbol	Min.	Тур.	Max.	Unit	Note
Distance sensors – PCB plane	а		0.55		mm	
Distance sensors – chip surface	b		0.45		mm	
Distance sensors – magnet	h	1.6	1.80	2.0	mm	For recommended magnet
Distance magnet – PCB plane	Z	2.15	2.35	2.55	mm	For recommended magnet



QFN28 Package Dimensions

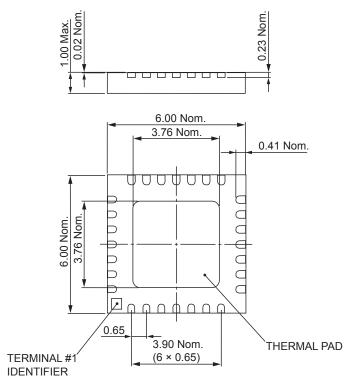


Fig. 3: Dimensional drawing

Ordering information

1. Angular magnetic encoder IC

Part number	Description		
AM256Q AM2560 21 8 5 28 11	AM256Q angular magnetic encoder IC with default functionality Outputs: - SSI - Incremental - Unbuffered Sine/Cosine - Buffered Sine/Cosine QFN28 plastic package Delivered in tubes (61 units per tube)		

NOTE: Order quantity must be a multiple of 61 (one tube).

NOTE: Can be delivered in reels (special order).

NOTE: Magnet must be ordered separately! The angular magnetic encoder IC part number does not include a magnet.

2. Magnet

Part number	Description		
RMM44A2C00	Diametrically polarized magnet Dimensions: Ø4 mm × 4 mm		

Data sheet AM256QD01_07

3. Sample kits

Part number	Description
AM256QKIT	AM256Q angular magnetic encoder IC with a magnet, delivered in an antistatic box. Outputs: Parallel, SSI, Incremental, Unbuffered Sine/Cosine.

NOTE: Maximum order quantity for AM256QKIT is 10 pcs. For larger quantities chip and magnet should be ordered separately.



Head office

RLS merilna tehnika d.o.o.

Poslovna cona Žeje pri Komendi Pod vrbami 2 SI-1218 Komenda Slovenia

T +386 1 5272100 F +386 1 5272129 E mail@rls.si www.rls.si

Document issues

Issue	Date	Page	Corrections made	
		General	Changed layout	
2	8. 11. 2007	1	Changed the RLS colour to bright yellow	
		5	Corrected the contact information	
3	12. 2. 2008	5	Added the ordering information	
4	14. 1. 2009	General	New layout	
5	7. 5. 2012	5	Buffered Sine/Cosine option added	
6	28. 10. 2015	General	New layout	
7	4. 1. 2016	1	Moisture sensitivty level added	

This product is not designed or intended for use outside the environmental limitations and operating parameters expressly stated on the product's datasheet. Products are not designed or intended for use in medical, military, aerospace, automotive or oil & gas applications or any safety-critical applications where a failure of the product could cause severe environmental or property damage, personal injury or death. Any use in such applications must be specifically agreed to by seller in writing, and is subject to such additional terms as the seller may impose in its sole discretion. Use of products in such applications is at buyer's own risk, and buyer will indemnify and hold harmless seller and its affiliates against any liability, loss, damage or expense arising from such use. Information contained in this datasheet was derived from product testing under controlled laboratory conditions and data reported thereon is subject to the stated tolerances and variations, or if none are stated, then to tolerances and variations consistent with usual trade practices and testing methods. The product's performance outside of laboratory conditions, including when one or more operating parameters is at its maximum range, may not conform to the product's datasheet. Further, information in the product's datasheet does not reflect the performance of the product in any application, end-use or operating environment buyer or its customer may put the product to. Seller and its affiliates make no recommendation, warranty or representation as to the suitability of the product for buyer's application, use, end-product, process or combination with any other product or as to any results buyer or its customer might obtain in their use of the product. Buyer should use its own knowledge, judgment, expertise and testing in selecting the product for buyer's application, end-use and/or operating environment, and should not rely on any oral or written statement, representation, or samples made by seller or its affiliates for any purpose. EXC

RLS merilna tehnika d.o.o. has made considerable effort to ensure the content of this document is correct at the date of publication but makes no warranties or representations regarding the content. RLS merilna tehnika d.o.o. excludes liability, howsoever arising, for any inaccuracies in this document.